SHRMe VRF Outdoor Unit MMY-AP3366FT6P-UL - Heat Recovery



Submittal Data

Location

Job Name

Tag



SHRMe VRF Heat Recovery Features

- 10 and 8-ton modules are combined to form a 28-ton system
- Capable of simultaneous cooling and heating (flow selector boxes required)
- Modules have 2 inverter-driven twin rotary compressors
- Backup capability due to multiple compressors
- Compressor speed varied in 0.1 Hz increments for comfort and efficiency
- Direct drive, inverter-driven 64-step outdoor motor
- Up to 3281 ft (1000 m) actual total system piping (liquid liné)

- Up to 591 ft (180 m) actual piping length from outdoor unit to furthest fan coil
- Up to 330 ft (100 m) outdoor control wiring
- Up to 6560 ft (2000 m) control wiring between outdoor and indoor units
- Operating temperature range Cooling (db): 14 to 122 F (-10 to 50 C)
- Heating (wb): -13 to 60 F (-25 to 15.6 C
- Protection: high pressure switch, low pressure sensor and switch, PC board fuse, inverter overload protection
- 7-year compressor limited warranty, 5-year parts limited warranty

Header Unit Model	MMY-MAP1206FT6P-UL	
Follower Unit Model	MMY-MAP1206FT6P-UL MMY-MAP0966FT6P-UL	
PERFORMANCE		
Rated Cooling Capacity	Btu/h	320,000
Rated Heating Capacity	Btu/h	360,000
Maximum Total Connected Indoor Unit Capacity		Up to 150%
SIMULTANEOUS COOLING AND HEATI	NG EFFICIEN	ICY*
SCHE, Ducted FCUs		22.40
SCHE, Ductless FCUs		26.00
COOLING EFFICIENCY*		
EER/IEER, Ducted FCUs		10.20/20.70
EER/IEER, Ductless FCUs		10.70/23.90
HEATING EFFICIENCY*		
COP at 47 F, Ducted FCUs		3.32
COP at 47 F, Ductless FCUs		3.40
Fan Type (Qty)		Propeller (3)
Airflow, Standard Range	CFM	7700 + 7700 + 7480
Combined System Sound Pressure, Cooling/Heating	dBA	66.8/68.2
External Static Pressure†	in. wg	0.16
ELECTRICAL		•
Power Supply	V/Ph/Hz	460/3/60
Minimum Circuit Amps (MCA)**	Α	22 + 22 + 17
Recommended Fuse Size**	Α	25 + 25 + 20
LEGEND	•	•

LEGEND

db	_	Dry Bulb
COP	_	Coefficient of Performance
EER	_	Energy Efficiency Ratio
FCU	_	Fan Coil Unit
IEER	_	Integrated Energy Efficiency Ratio
SUDE		Simultaneous Cooling and Heating

ultaneous Cooling and Heating Efficiency SC wb

COMPRESSORS		
Type (Number)		Inverter Twin Rotary (6)
Motor Output	kW	2 x 4.0 + 2 x 4.0 + 2 x 3.0
FAN MOTOR		
Motor Type (Steps)	Inverter Direct Driven (64)	
Motor Output	kW	1.0 + 1.0 + 1.0
PHYSICAL DATA		
Main Pipe Connection Size - Liquid (High Pressure)††	in.	7/8 (Flare)
Main Pipe Connection Size - Gas (Low Pressure)††	in.	1-3/8 (Brazed)
Main Discharge (High Pressure)††	in.	1-1/8 (Flare)
Balance	in.	3/8 (Flare)
Refrigerant		R-410A
Factory Charge***	lb	3 x 24.3
External Finish	Munsell 1Y8.5/0.5	
Header Unit/Follower Unit Width	in.	47.6 / 47.6 / 47.6
Header Unit/Follower Unit Height	in.	72.9 / 72.9 / 72.9
Header Unit/Follower Unit Depth	in.	30.7/ 30.7 / 30.7
Header Unit/Follower Unit Net Weight	lb	684 + 684 + 684
REQUIRED ACCESSORY		
Connection Kit		RBM-BT14FUL RBM-BT24FUL

*Rated per AHRI (Air-Conditioning, Heating and Refrigeration Institute) 1230 Standard.

++Main pipe size leaving connection kit.
***Additional charges required.

NOTE: Unit cabinet and coil slab shall be capable of withstanding 500-hour salt spray test in accordance with the ASTM (American Society for Testing and Materials, U.S.A.) B-117 Standard.

© 2021 Carrier Corporation. All rights reserved.

Edition Date: 08/21 Printed in U.S.A.

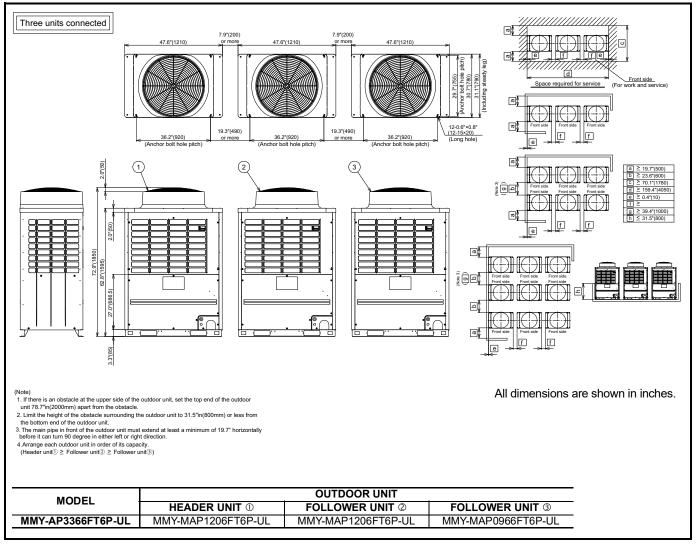
Form No: MMY-AP3366FT6P-UL 03 Replaces: MMY-AP3366FT6P-UL 02

Manufacturer reserves the right to discontinue, or change at any time, specifications or designs without notice and without incurring obligations.

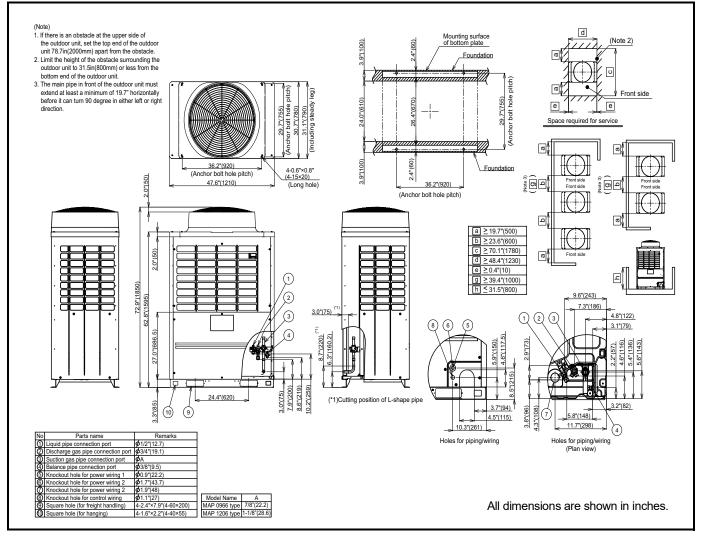
Wet Bulb

Cooling: Indoor 80 F (35 C) db/67 F (27 C) wb; Outdoor 95 F (35 C) db Heating: Indoor 70 F (21 C) db; Outdoor 47 F (8 C) db/43 F (6 C) wb †Requires setting by DIP switches. **Separate power supply is required. MCA and fuse size for both units are given.

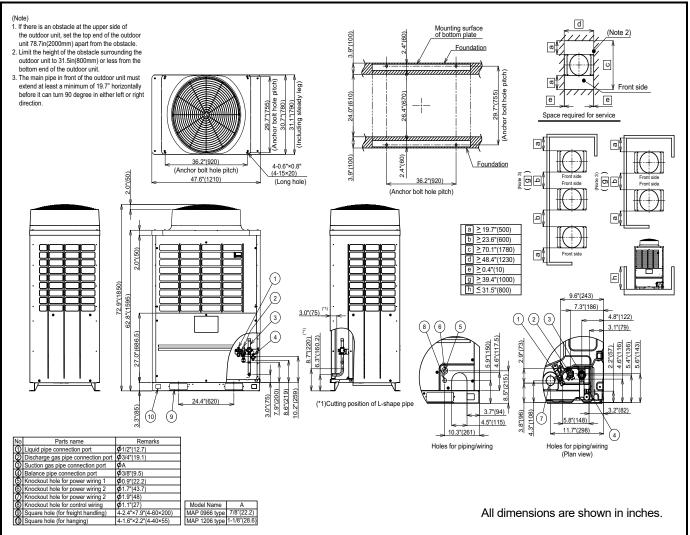
DIMENSIONAL DRAWING OUTDOOR UNIT COMBINATION HEAT RECOVERY MMY-AP3366FT6P-UL



DIMENSIONAL DRAWING OUTDOOR UNIT HEAT RECOVERY/SINGLE UNIT MMY-MAP1206FT6P-UL



DIMENSIONAL DRAWING OUTDOOR UNIT HEAT RECOVERY/SINGLE UNIT MMY-MAP0966FT6P-UL





© 2021 Carrier Corporation. All rights reserved.

Edition Date: 08/21 Printed in U.S.A. Form No: MMY-AP3366FT6P-UL_03 Replaces: MMY-AP3366FT6P-UL_02

Manufacturer reserves the right to discontinue, or change at any time, specifications or designs without notice and without incurring obligations.