VRF Controls and Accessories 40VM900007 - ERV (DI/DO) Control




Submittal Data

Location

Job Name

Tag

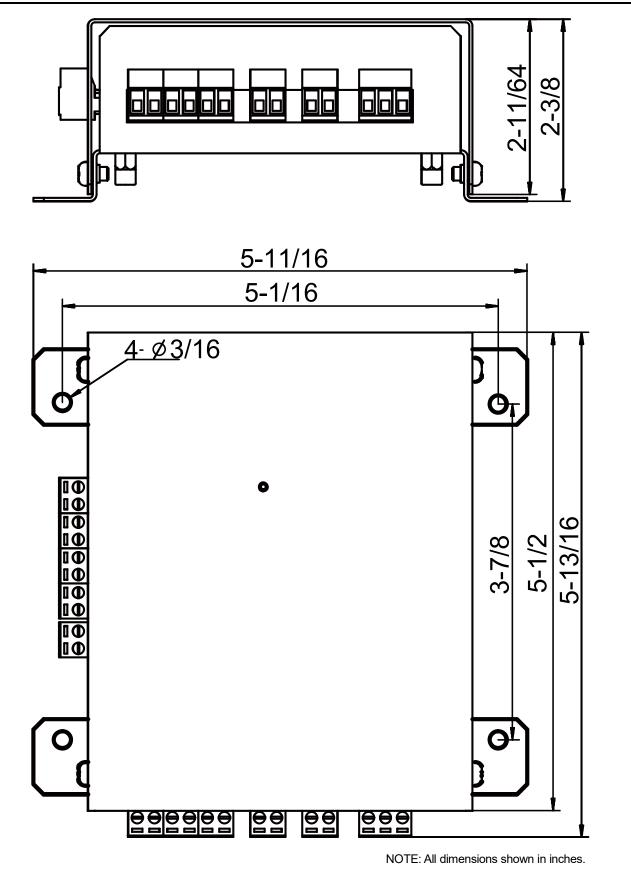


Energy Recovery Ventilation (ERV) Control Interface

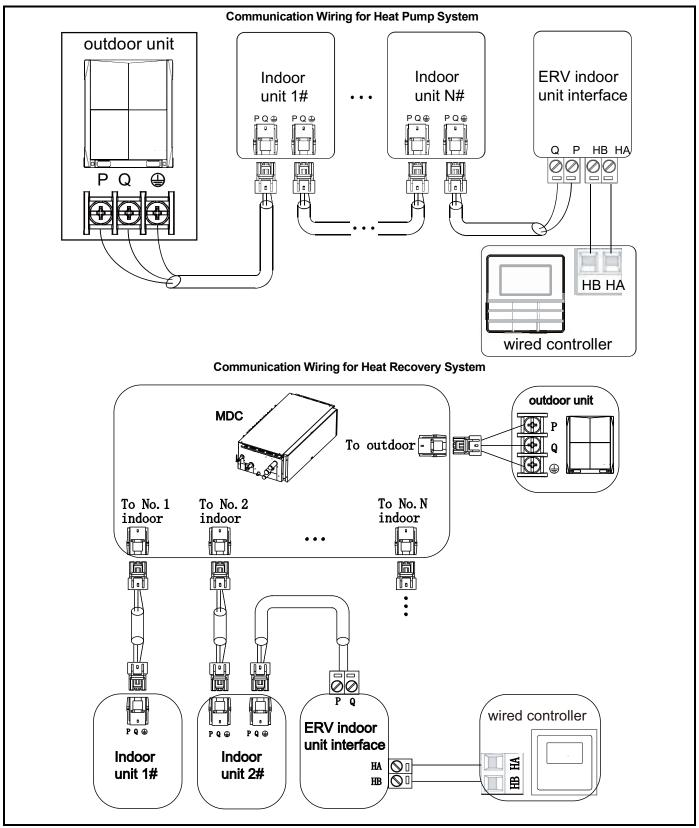
- Fan speed control (High/Low) •
- ON/OFF •
- •
- Schedule setting Inputs IDU and ODU and temperature sensor

Part Name	Energy Recovery Ventilation (ERV) Control Interface	
Part Number		40VM900007
Power Supply	V/Ph/Hz	24V AC
Operating Temperature Range	°F	32 to 104
Operating Humidity Range		10 to 90% (Non-condensing)
Dimensions	H (in)	2-3/8
	W (in)	5-11/16
	D (in)	5-13/16
Net Weight	lbs	2.0

DIMENSIONAL DRAWING ENERGY RECOVERY VENTILATION (ERV) CONTROL INTERFACE – 40VM900007



WIRING DIAGRAM ENERGY RECOVERY VENTILATION (ERV) CONTROL INTERFACE – 40VM900007



© Carrier Corporation 2019

Manufacturer reserves the right to discontinue, or change at any time, specifications or designs without notice and without incurring obligations.Printed in U.S.A.Form 40VM900007-C-2SDPg 37-19Replaces: 40VM900007-C-1SD