VRF Indoor Unit 40VMF015A--3—4-Way Cassette



Submittal Data

Job Name_____ Location_____ Tag





STANDARD FEATURES

- Delivers air in all four directions
- Knock out for OA opening

- Louver control (fixed or swing) Three fan speeds high, medium, and low Built-in condensate lift mechanism Built in EXV (Electronic Expansion Valve) for installation ease

| INDOOR UNIT MODEL | 40VMF015A3 | | | | | |
|-----------------------------------------------|------------|--------------------|--|--|--|--|
| PERFORMANCE | | | | | | |
| Total Cooling Rated Capacity Btu/h | | 15,210 | | | | |
| Sensible Cooling Capacity | Btu/h | 10,740 | | | | |
| Total Heating Rated Capacity | Btu/h | 17,000 | | | | |
| Airflow (H / M / L) | CFM | 680 / 560 / 460 | | | | |
| Sound Pressure (H / M / L) | dBA | 45.6 / 41.5 / 37.0 | | | | |
| ELECTRICAL | | | | | | |
| Power Supply | V/Ph/Hz | 208-230/1/60 | | | | |
| Indoor Fan Motor Power Consumption (Input) | W | 67 | | | | |
| Minimum Circuit Amps (MCA) | Α | 1.10 | | | | |
| Maximum Overcurrent Protection | А | 15.0 | | | | |
| Motor Type | | DC | | | | |

| in. | 1/4 (OD) | | |
|-------------|--------------------------------------------------------------|--|--|
| in. | 1/2 (OD) | | |
| in. | 1-1/4 (OD) | | |
| Refrigerant | | | |
| in. | 33-1/8 | | |
| in. | 9 | | |
| in. | 33-1/8 | | |
| lbs. | 54 | | |
| in. | 37-3/8 | | |
| in. | 1-3/4 | | |
| in. | 37-3/8 | | |
| lbs. | 13.2 | | |
| | in. in. in. in. ibs. in. in. in. in. | | |

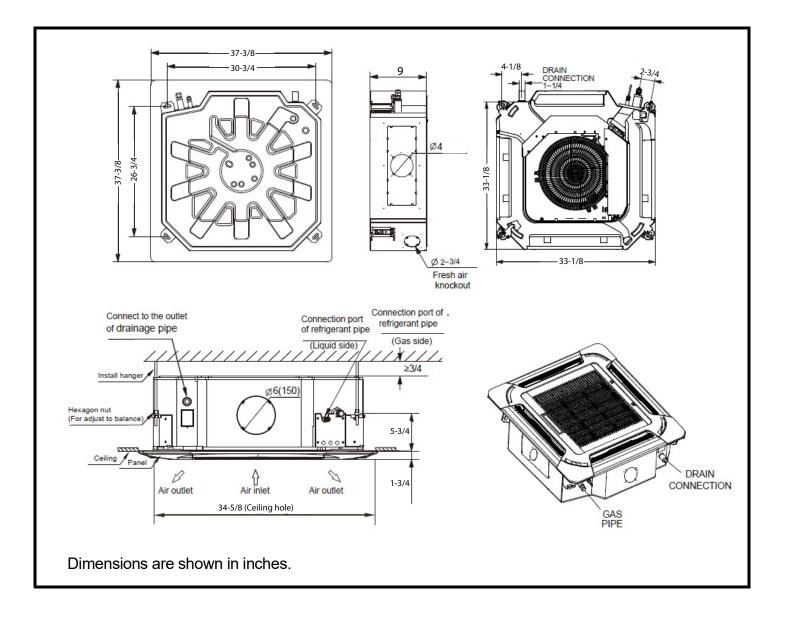
ACCESSORIES

- Wireless Remote Controller 40VM900001 Wired Remote Controller Non-Prog. 40VM900002 Wired Remote Controller Prog. 40VM900003 Touch Screen Wired Controller 40VM900005

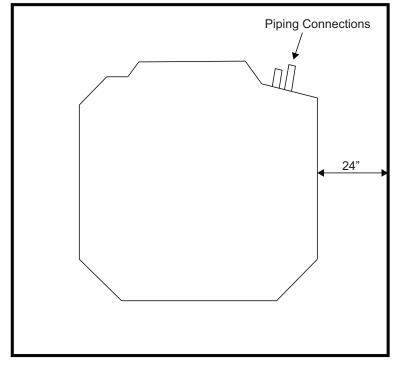
- Touch Screen Central Controller 40VM900006

| Manufacturer reserves the right to discontinue, or change at any time, specifications or designs without notice and without incurring obligations. | | | | | | |
|----------------------------------------------------------------------------------------------------------------------------------------------------|----------------------|------|-------|---------------------------|--|--|
| Printed in U.S.A. | Form 40VMF015A-C-2SD | Pg 1 | 09-20 | Replaces: 40VMF015A-C-1SD | | |

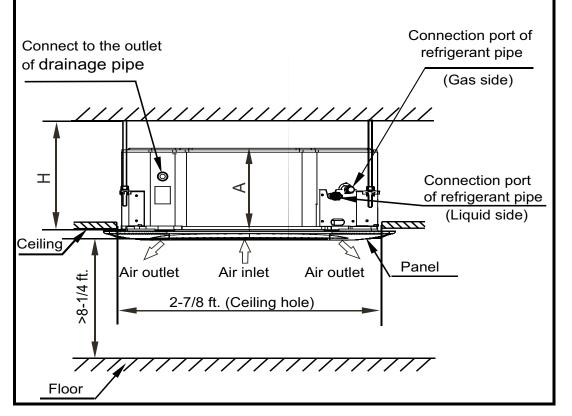
DIMENSIONAL DRAWING INDOOR UNIT 4-WAY CASSETTE 40VMF015A--3



Recommended Service Clearance



Recommended Airflow Clearance





© Carrier Corporation 2020

Manufacturer reserves the right to discontinue, or change at any time, specifications or designs without notice and without incurring obligations.Printed in U.S.A.Form 40VMF015A-C-2SDPg 309-20Replaces: 40VMF015A-C-1SD